



## Edge 7", 12", and 16" Keymod Rail

# USER MANUAL



**FF34050**

**FF34051**

**FF34052**

The Firefield™ brand has recently launched with products designed to maximize every intense moment. Originally designed for consumers who need products to hold up to heart pounding, fast- paced combat in the field with Xtreme shooting sports, Firefield™ has crossed over to service customers with hunting and tactical needs as well.

Firefield™ offers quality products with the outdoor enthusiast and shooting fanatic in mind that are affordable to the masses. Prepare for victory with the latest Firefield™ products! The Firefield™ brand consists of riflescopes, laser sights, boresights, tactical flashlights, reflex sights, AK and Quad Rail mounts, binoculars and other shooting accessories. Firefield™ products are compatible with paintball, airsoft, AR15, shotguns and pistols.

Firefield™ concentrates on providing the consumer with products for fast-paced situations while being durable, yet affordable. Firefield™ works diligently creating products to serve the next generation of fast- paced gun enthusiasts. Transform fears into glory and excitement with Firefield™!

\*[www.fire-field.com](http://www.fire-field.com)\*

© Sellmark Corporation, all rights reserved

[www.fire-field.com](http://www.fire-field.com)

## **EDGE 7", 12", AND 16" KEYMOD RAIL**

The Firefield Edge 7", 12" and 16" Keymod Rails merge an aggressive handguard design with an accessory attachment system robust enough to handle every piece of equipment you need on your next mission. This multipurpose handguard and rail system boasts lightweight yet heavy-duty aircraft-grade 6061-T6 hard-anodized matte black aluminum and a precision-machined, skeletonized designs. True to Firefield's mantra, "Victory justifies everything," the Firefield Edge 7", 12" and 16" rail includes enough keymod system space to mount just that... everything, including your suppressor.

# SPECIFICATIONS

Material	Aluminum
Rail type	Picatinny / weaver
Length (in)	7", 12", 16"
Weight (oz)	15.5, 12.7, 8.8

## Features:

- Hard anodized aluminum
- Rail accepts most picatinny, nato and weaver sized mounts
- Keymod rail system

## Included Accessories:

- Hex key
- Keymod rail section

# DIAGRAM

1. Picatinny rail
2. Keymod slots
3. Barrel nut
4. Rail retention ring
5. Rail set screw
6. Keymod rail section
7. Keymod screw and nuts



# MOUNTING


**Tools Required: AR-15 armorer wrench, torque wrench, hex keys**

**Warning: If these tools are not available it is best to have the rail installed by a gunsmith in order to not risk damaging the firearm.**


Prior to mounting the current handguard needs to be removed along with the barrel nut, gas block, and gas tube, and muzzle device.

To mount:

1. Tighten down supplied barrel nut with retention ring on it to 30 ft/lbs.



2. Check if gas tube is aligned. If not aligned, set torque wrench to 50 ft/lbs and tighten only until gas tube hole aligns, do not tighten excessively



3. Assemble gas tube, gas block, and muzzle device.





4. Screw on rail retention ring all the way on to barrel nut, do not tighten it against upper receiver.




5. Thread on keymod rail on to barrel nut until aligned with rail on upper receiver.



6. Tighten rail retention ring **against rail**.



7. Install rail set screw




# INSTALLING KEYMOD RAIL SECTIONS

To install Keymod rail sections:

1. Loosely assemble keymod rail section with keymod nuts and bolts




2. Line up keymod nuts with the large part of the keymod holes on the rail. (make sure the rails are aligned with the raised sections on the underside to the rear)



3. Insert the keymod nuts in to rail and slide section forward.



4. Tighten bolts on keymod rail



# WARNING


Unload Firearm before installing the rail. Before handling the Edge Keymod Rail read and understand the contents of your firearm's manual, and the Firefield manual. Follow all standard safety precautions and procedures during firearm operation.

- ALWAYS check that the chamber of your weapon is clear before mounting the Edge Keymod Rail.
- Failure to follow standard firearm safety precautions and procedures is dangerous and may result in serious injury, damage to property, or death

## FIREFIELD WARRANTY

Please visit [www.Firefield.com](http://www.Firefield.com) for warranty details and information.

Manufactured by Sellmark:  
2201 Heritage Parkway, Mansfield, TX 76063



[www.fire-field.com](http://www.fire-field.com)